

Release

Stock Exchange Listings NZX (MEL) ASX (MEZ)

Meridian Energy monthly operating report for May 2022

14 June 2022

Attached is Meridian Energy Limited's monthly operating report for the month of May 2022.

Highlights this month include:

- In the month to 10 June 2022, national hydro storage increased from 76% to 85% of historical average
- South Island storage increased to 79% of average and North Island storage increased to 122% of average by 10 June 2022
- Meridian's May 2022 monthly total inflows were 81% of historical average
- Waiau catchment inflows were 85% of historical average in May 2022
- Water storage in Meridian's Waiau catchment remained below average at the end of May 2022
- Meridian's Waitaki catchment water storage at the end of May 2022 was 69% of historical average
- National electricity demand in May 2022 was 3.0% lower than the same month last year
- May 2022 was the third warmest May on record. Rainfall was mixed, with below average totals in Canterbury, Otago, and southwestern Southland
- Meridian made calls under the Genesis swaption in May 2022
- New Zealand Aluminium Smelter's average load during May 2022 was 565MW
- Meridian's New Zealand retail sales volumes in May 2022 were 4.4% higher than May 2021
- Compared to May 2021, segment sales increased in small medium business +7.6%, large business +8.6%, agricultural +11.3% and corporate +3.8%. Residential volumes were 1.0% lower than May 2021

ENDS

Neal Barclay Chief Executive Meridian Energy Limited

For investor relations queries, please contact:

Owen Hackston Investor Relations Manager 021 246 4772 For media queries, please contact:

Rheilli Uluilelata External Communications Advisor 022 589 1052



Monthly Operating Report

May 2022

May highlights

In the month to 10 June 2022, national hydro storage increased from 76% to 85% of historical average

South Island storage increased to 79% of average and North Island storage increased to 122% of average by 10 June 2022

Meridian's May 2022 monthly total inflows were 81% of historical average

Waiau catchment inflows were 85% of historical average in May 2022

Water storage in Meridian's Waiau catchment remained below average at the end of May 2022

Meridian's Waitaki catchment water storage at the end of May 2022 was 69% of historical average

National electricity demand in May 2022 was 3.0% lower than the same month last year

May 2022 was the third warmest May on record. Rainfall was mixed, with below average totals in Canterbury, Otago, and southwestern Southland

Meridian made calls under the Genesis swaption in May 2022 New Zealand Aluminium Smelter's average load during May 2022 was 565MW

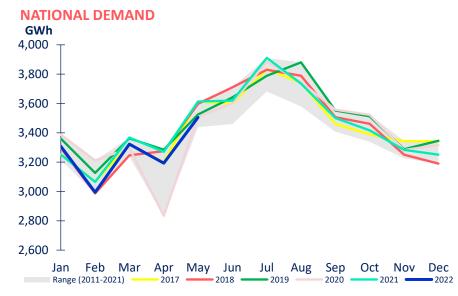
Meridian's New Zealand retail sales volumes in May 2022 were 4.4% higher than May 2021

Compared to May 2021, segment sales increased in small medium business +7.6%, large business +8.6%, agricultural +11.3% and corporate +3.8%. Residential volumes were -1.0% lower than May 2021



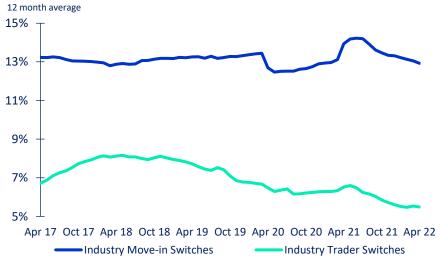
Market data

- National electricity demand in May 2022 was 3.0% lower than the same month last year
- May 2022 was the third warmest May on record. Rainfall was mixed, with below average totals in Canterbury, Otago, and southwestern Southland
- Demand in the last 12 months was 1.1% lower than the preceding 12 months
- New Zealand Aluminium Smelter's average load during May 2022 was 565MW
- 12-month average switching rate of customers changing retailers but not moving ("trader" switch) was 5.5% at the end of April 2022
- 12-month average switching rate of customers moving and changing retailers ("move-in" switch) was 12.9% at the end of April 2022



Source: Electricity Authority (reconciled demand)

MARKET ICP SWITCHING (ALL RETAILERS)



Source: Electricity Authority



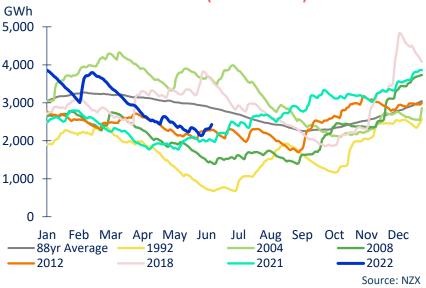
Market data

- May 2022 saw increases in ASX prices, beyond the current year
- National storage increased from 76% of average on 15 May 2022 to 85% of average on 10 June 2022
- South Island storage increased to 79% of historical average by 10 June 2022. North Island storage increased to 122% of average

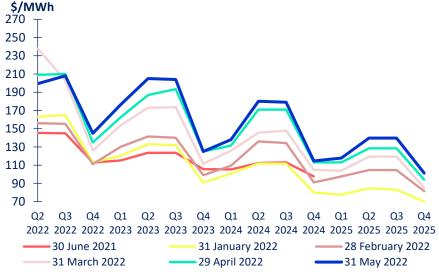
OTAHUHU ASX FUTURES SETTLEMENT PRICE \$/MWh 270 250 230 210 190 170 150 130 110 90 70 Q1 Q2 31 January 2022 -30 June 2021 -28 February 2022 31 March 2022 29 April 2022 -31 May 2022

Source: ASX

NATIONAL HYDRO STORAGE (10 June 2022)



BENMORE ASX FUTURES SETTLEMENT PRICE



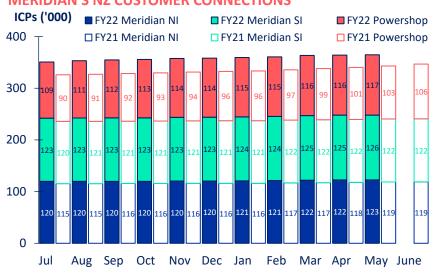
Source: ASX



New Zealand retail

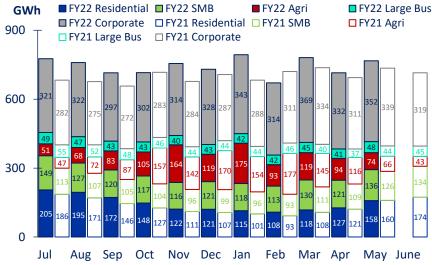
- Meridian's New Zealand customer connection numbers rose 0.2% during May 2022 and have risen 5.2% since June 2021
- Retail sales volumes in May 2022 were4.4% higher than May 2021
- Compared to May 2021, segment sales increased in small medium business +7.6%, large business +8.6%, agricultural +11.3% and corporate +3.8%. Residential volumes were -1.0% lower than May 2021
- To date this financial year, retail sales volumes are 6.4% higher than the same period last year
- This reflects increased segment sales in: residential +11.1%, small medium business +18.0%, and corporate +10.0%. Agricultural volumes are -14.0% lower and large business volumes are -3.1% lower

MERIDIAN'S NZ CUSTOMER CONNECTIONS



Source: Meridian

MERIDIAN'S RETAIL SALES VOLUME*



*excludes volumes sold to New Zealand Aluminium Smelters and CFDs

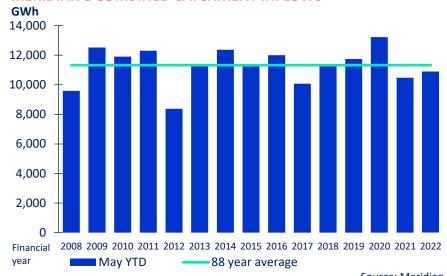
Source: Meridian



New Zealand storage

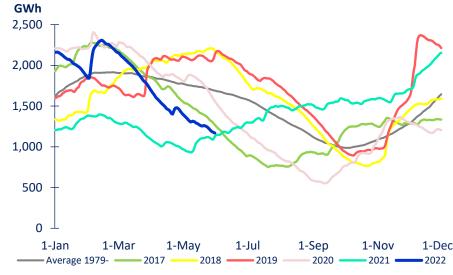
- May 2022 monthly inflows were 81% of historical average
- To date this financial year, inflows are 96% of historical average
- Waiau catchment inflows were 85% of historical average in May 2022
- Water storage in Meridian's Waiau catchment remained below average at the end of May 2022
- Waitaki water storage at the end of May 2022 was 69% of historical average and 4% higher than the same time last year
- Meridian's Waitaki catchment water storage moved from 1,408GWh to 1,170GWh during May 2022

MERIDIAN'S COMBINED CATCHMENT INFLOWS



Source: Meridian

MERIDIAN'S WAITAKI STORAGE



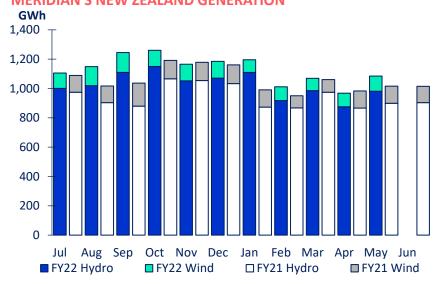
Source: Meridian



New Zealand generation

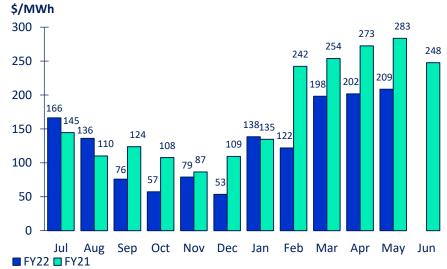
- Meridian's New Zealand generation in May 2022 was 6.8% higher than the same month last year, reflecting higher hydro and lower wind generation
- To date this financial year, Meridian's New Zealand generation is 6.5% higher than the same period last year, reflecting higher hydro and lower wind generation
- The average price Meridian received for its generation in May 2022 was 26.4% lower than the same month last year
- The average price Meridian paid to supply customers in May 2022 was 25.5% lower than the same month last year
- To date this financial year, the average price Meridian received for its generation is 23.5% lower than the same period last year and the average price paid to supply customers is 21.1% lower

MERIDIAN'S NEW ZEALAND GENERATION



Source: Meridian

MERIDIAN'S AVERAGE GENERATION PRICE*



*price received for Meridian's physical generation





New Zealand

	MAY	MAY	APRIL	MARCH	11 MONTHS TO	11 MONTHS TO
	2022	2021	2022	2022	MAY	MAY
	MONTH	MONTH	MONTH	MONTH	2022	2021
New Zealand contracted sales						
Residential sales volume (GWh)	158	160	127	118	1,590	1,431
Small medium business sales volume (GWh)	136	126	121	130	1,368	1,160
Agricultural sales volume (GWh)	74	66	94	119	1,145	1,332
Large business sales volume (GWh)	48	44	41	45	484	500
Corporate and industrial sales volume (GWh)	352	339	332	369	3,593	3,267
Retail contracted sales volume (GWh)	768	736	715	781	8,180	7,690
Average retail contracted sales price ¹ (\$NZ/MWh)	\$128.5	\$123.2	\$122.8	\$116.6	\$117.2	\$111.7
NZAS sales volume (GWh)	418	426	402	426	4,581	4,599
Financial contract sales volumes ² (GWh)	203	143	178	249	2,744	1,777
Average wholesale & financial contracts sales price ³ (\$NZ/MWh)	\$74.9	\$75.2	\$68.1	\$64.2	\$66.3	\$70.4
Retail customer supply volumes (GWh)	815	782	747	821	8,620	8,075
Cost to supply retail customers (\$NZ/MWh)	\$221.5	\$301.9	\$210.5	\$213.2	\$147.3	\$185.7
Cost to supply wholesale customers (\$NZ/MWh)	\$215.0	\$274.2	\$225.2	\$216.0	\$131.5	\$167.3
Cost of financial contracts (\$NZ/MWh)	\$207.7	\$291.8	\$219.0	\$180.6	\$130.2	\$165.3
Total New Zealand customer connections ⁴	364,839	343,015	364,182	363,430		

See page 10 for footnotes



New Zealand

	MAY	MAY	APRIL	MARCH	11 MONTHS TO	11 MONTHS TO
	2022	2021	. 2022	2022	MAY	MAY
	MONTH	MONTH	MONTH	MONTH	2022	2021
New Zealand generation						
Hydro generation volume (GWh)	982	900	876	986	11,274	10,394
Wind generation volume (GWh)	104	116	93	84	1,169	1,284
Total generation volume (GWh)	1,085	1,016	968	1,070	12,442	11,678
Average generation price ⁵ (\$NZ/MWh)	\$208.5	\$283.4	\$201.5	\$198.1	\$127.3	\$166.4
New Zealand hedging				 		
Hedging volume ⁶ (GWh)	353	372	438	459	4,053	3,523
Hedging cost average price (\$NZ/MWh)	\$134.6	\$116.7	\$127.8	\$120.0	\$116.0	\$107.3
Hedging spot revenue average price (\$NZ/MWh)	\$217.2	\$285.0	\$197.5	\$205.9	\$148.4	\$176.0
Future contract close outs (\$NZm)	\$2.3	-\$2.1	-\$6.4	\$10.0	-\$2.1	-\$23.5





New Zealand

	MAY 2022 MONTH	MAY 2021 MONTH	APRIL 2022 MONTH	MARCH 2022 MONTH	11 MONTHS TO MAY 2022	11 MONTHS TO MAY 2021
New Zealand costs						
Employee and Operating Costs ⁷ (\$m)	21	19	19	21	191	182
Stay in Business Capital Expenditure (\$m)	3	3	3	4	34	34
Investment Capital Expenditure (\$m)	13	4	19	6	126	61
Total Capital Expenditure (\$m)	16	7	22	10	160	95

Following the Court of Appeal decision in the Metro Glass case, a \$6.8m provision in relation to holiday pay has been released, reducing FY22 YTD operating costs.

Footnotes

- Contracted sales volumes and volume weighted average price received from contracted customers less distribution costs
- 2. Derivatives sold excluding the sell-side of virtual asset swaps
- 3. Average price of both NZAS sales volume and derivative sales volumes
- 4. Meridian Retail and Powershop New Zealand installation control points (ICPs), excluding vacants
- 5. Volume weighted average price received for Meridian's physical generation
- 6. Over the counter and ASX contract volumes excluding the buy-side of virtual asset swaps
- 7. Excludes electricity metering expenses, now reclassified into gross margin



FY22 operating information

| Jul
2021 | Aug
2021 | Sep
2021 | Oct | Nov
2021

 | Dec
2021 | Jan
2022

 | Feb
 | Mar | Apr | May | Jun |

 | | | |
 | | | Yo |
|-------------|---|--|--
--
--
---|---
--
--
---|---|---|--
--|--
--
--	--	---	---
2021	2021	2021	2021

 | 2021 | 2022

 | 2022
 | 2022 | 2022 | 2022 | 2022 | F122

 | change | F12Z | change | FIZZ
 | change | F122 | cnaffg |
| 205 | 105 | 172 | 1/10 | 122

 | 121 | 115

 | 108
 | 110 | 127 | 150 | | 572

 | ± 70 | 201 | ±45 | 2/11
 | +30 | | |
| | | | |

 | |

 |
 | | | | |

 | - | | - | |
 | | | |
| | | | |

 | |

 |
 | | | | |

 | | | | |
 | | | |
| | | | |

 | |

 |
 | | - | | |

 | | | -01 | |
 | | | |
| | | | |

 | |

 |
 | | | | |

 | | | - / | |
 | | | |
| | | | |

 | |

 |
 | | | | |

 | | | | |
 | | | |
| | | | |

 | |

 |
 | | | | |

 | | | | |
 | | | |
| | | | |

 | |

 |
 | | | | |

 | | | | |
 | | | |
| | | | |

 | |

 |
 | | | | | , -

 | - | | - | ,
 | - | | |
| | | | |

 | |

 |
 | | | | |

 | | | | |
 | | | |
| | | | |

 | |

 |
 | | | | |

 | | | | |
 | | | |
| | | | |

 | |

 |
 | | | | | ,

 | - | , | | ,
 | | | |
| | | | |

 | |

 |
 | | | | | ,

 | | | | |
 | | | |
| | | | |

 | |

 |
 | | | | |

 | | | |
 | | | |
| \$159.9 | \$137.5 | \$104.8 | \$66.0 | \$78.8

 | \$68.2 | \$160.4

 | \$117.0
 | \$180.6 | \$219.0 | \$207.7 | | \$133.0

 | +\$2.9 | \$70.7 | -\$34.0 |
 | | | |
| 350,961 | 353,357 | 354,810 | 355,760 | 357,521

 | 358,350 | 359,550

 | 360,780
 | 363,430 | 364,182 | 364,839 | | 354,810

 | +26,208 | 358,350 | +25,763 | 363,430
 | +25,379 | | |
| | | | |

 | |

 |
 | | | | |

 | | | |
 | | | |
| 1,000 | 1,020 | 1,110 | 1,150 | 1,052

 | 1,071 | 1,110

 | 918
 | 986 | 876 | 982 | | 3,130

 | +372 | 3,273 | +119 | 3,014
 | +298 | | |
| 105 | 129 | 135 | 111 | 114

 | 114 | 86

 | 94
 | 84 | 93 | 104 | | 370

 | -16 | 339 | -40 | 264
 | -23 | | |
| 1,105 | 1,149 | 1,245 | 1,260 | 1,166

 | 1,185 | 1,196

 | 1,012
 | 1,070 | 968 | 1,085 | | 3,499

 | +356 | 3,612 | +79 | 3,278
 | +275 | | |
| \$166.2 | \$136.1 | \$75.8 | \$57.1 | \$78.9

 | \$53.4 | \$138.4

 | \$121.8
 | \$198.1 | \$201.5 | \$208.5 | | \$124.1

 | -\$2.3 | \$63.0 | -\$38.2 | \$152.8
 | -\$58.0 | | |
| | | | |

 | |

 |
 | | | | |

 | | | |
 | | | |
| 394 | 325 | 255 | 327 | 332

 | 346 | 404

 | 421
 | 459 | 438 | 353 | | 975

 | +122 | 1,004 | +141 | 1,283
 | +195 | | |
| \$129.6 | \$121.5 | \$117.7 | \$93.6 | \$94.8

 | \$109.3 | \$104.1

 | \$117.0
 | \$120.0 | \$127.8 | \$134.6 | | \$123.8

 | +\$18.5 | \$99.4 | +\$5.2 | \$114.0
 | -\$1.2 | | |
| \$164.1 | \$140.7 | \$115.6 | \$74.4 | \$88.3

 | \$69.2 | \$168.3

 | \$138.8
 | \$205.9 | \$197.5 | \$217.2 | | \$143.6

 | +\$13.4 | \$77.2 | -\$32.5 | \$303.7
 | -\$55.1 | | |
| -0.7 | 0.1 | 0.2 | -0.9 | 0.2

 | -0.1 | -5.1

 | -1.5
 | 10.0 | -6.4 | 2.3 | | -0.5

 | +5.9 | -0.8 | +2.8 | 3.3
 | +13.0 | | |
| | | | |

 | |

 |
 | | | | |

 | | | |
 | | | |
| 16 | 17 | 18 | 18 | 20

 | 8 | 15

 | 18
 | 21 | 19 | 21 | | 51

 | +3 | 46 | -3 | 54
 | +7 | | |
| 3 | 3 | 4 | 3 | 6

 | 2 | -1

 | 4
 | 4 | 3 | 3 | |

 | +1 | | +2 | 6
 | -2 | | |
| 9 | 4 | 23 | - | -

 | | 9

 | 8
 | 6 | 19 | _ | |

 | _ | | +28 | |
 | -14 | | |
| - | 7 | 27 | |

 | 7 | 8

 | _
 | 10 | | | | 46

 | - | 46 | +30 |
 | -16 | | |
| | 2021 205 149 51 49 321 776 \$122.6 197 \$73.2 816 \$190.3 \$162.7 \$159.9 350,961 1,000 105 1,105 \$166.2 394 \$129.6 \$164.1 -0.7 | 2021 2021 205 195 149 127 51 68 49 47 321 322 776 759 \$122.6 \$124.0 426 426 197 297 \$73.2 \$78.4 816 795 \$190.3 \$165.3 \$162.7 \$115.9 \$137.5 350,961 353,357 1,000 1,020 105 1,149 \$166.2 \$136.1 394 325 \$129.6 \$121.5 \$164.1 \$140.7 -0.7 0.1 | 2021 2021 2021 205 195 172 149 127 120 51 68 83 49 47 43 321 322 297 776 759 715 5122.6 \$124.0 \$123.2 426 426 411 197 297 234 \$73.2 \$78.4 \$65.1 816 795 752 \$190.3 \$165.3 \$91.0 \$162.7 \$115.9 \$62.6 \$159.9 \$137.5 \$104.8 350,961 353,357 354,810 1,000 1,020 1,110 105 129 135 \$166.2 \$136.1 \$75.8 \$196.2 \$135.3 \$1,245 \$126.7 \$12.1 \$1,245 \$126.8 \$25 \$129 135 \$1,000 1,020 1,110 105 129< | 2021 2021 2021 2021 205 195 172 148 149 127 120 117 51 68 83 105 49 47 43 43 321 322 297 302 776 759 715 716 5122.6 \$124.0 \$123.2 \$109.9 426 426 411 426 197 297 234 374 \$73.2 \$78.4 \$65.1 \$62.3 \$190.3 \$165.3 \$91.0 \$74.6 \$190.3 \$165.3 \$91.0 \$74.6 \$162.7 \$115.9 \$62.6 \$51.2 \$199.9 \$137.5 \$104.8 \$66.0 350,961 353,357 354,810 355,760 1,000 1,020 1,110 1,150 105 1,29 135 111 1,105 1,149 1,245 1,260 </td <td>2021 2021 2021 2021 2021 205 195 172 148 122 149 127 120 117 116 51 68 83 105 164 49 47 43 43 40 321 322 297 302 314 776 759 715 716 755 \$122.6 \$124.0 \$123.2 \$109.9 \$109.8 426 426 411 426 412 197 297 234 374 280 \$73.2 \$78.4 \$65.1 \$62.3 \$56.9 \$190.3 \$165.3 \$91.0 \$74.6 \$92.7 \$162.7 \$115.9 \$62.6 \$51.2 \$76.5 \$159.9 \$137.5 \$104.8 \$66.0 \$78.8 350.961 353,357 354,810 355,760 357,521 1,000 1,020 1,110 1,150</td> <td>2021 <th< td=""><td>2021 2021 2021 2021 2021 2021 2021 2022 205 195 172 148 122 121 115 149 127 120 117 116 121 118 51 68 83 105 164 119 175 49 47 43 43 40 43 42 321 322 297 302 314 328 343 776 759 715 716 755 731 793 5122.6 \$124.0 \$123.2 \$109.9 \$109.8 \$105.2 \$111.2 426 426 411 426 412 426 426 197 297 234 374 280 208 280 \$73.2 \$78.4 \$65.1 \$62.3 \$56.9 \$59.8 \$63.3 816 795 752 764 798 776 828 <td>2021 2021 2021 2021 2021 2021 2021 2022 2022 205 195 172 148 122 121 115 108 149 127 120 117 116 121 118 113 51 68 83 105 164 119 175 93 49 47 43 43 40 43 42 42 321 322 297 302 314 328 343 314 776 759 715 716 755 731 793 671 \$122.6 \$124.0 \$123.2 \$109.9 \$109.8 \$105.2 \$111.2 \$115.5 426 426 411 426 412 426 426 384 197 297 234 374 280 208 280 244 \$73.2 \$78.4 \$65.1 \$62.3 \$5.69</td><td>2021 2021 2021 2021 2021 2021 2021 2022 2022 2022 2022 205 195 172 148 122 121 115 108 118 149 127 120 117 116 121 118 113 130 51 68 83 105 164 119 175 93 119 49 47 43 43 40 43 42 42 45 321 322 297 302 314 328 343 314 369 776 759 715 716 755 731 793 671 781 5122.6 \$124.0 \$123.2 \$109.9 \$109.8 \$105.2 \$111.2 \$115.6 426 426 426 426 426 384 426 197 297 234 374 280 208 280 244 2</td><td>2021 2021 2021 2021 2021 2022 2023 2024 2024 2024 2024 2024 2024 2024 2024 2024 2024 2024 2025 2027 2024 2027 2024 2027 2022 2027 302 314 328 343 314 369 322.8 203 323 341 369 322.8 2022 2022 2022 2022 2022 2022 2022 2022 2022 2022<td>2021 2021 2021 2021 2021 2022
 2022 2022 2022 2022 2022 2022 2022 2022 2022 2023 2028 2038 3 3 3 1 1 158 158 149 147 148 112 1118 113 130 121 158 141 488 321 668 83 105 164 119 175 93 119 94 74 48 420 424 42 45 411 488 321 322 297 302 314 328 343 314 369 332 352 776 789 715 758 731 793 671 781 718 717 782 742</td></td></td></th<><td>2021 2021 2021 2021 2021 2021 2022 2023 2023 2024 2024 2024 2024 2024 2024 2024 2024 2024 2024 2024 2024 2024 2024 2024 2024 2024 2024 2024 2034 <th< td=""><td>2021 2021 2021 2021 2021 2021 2022 2023 2024 202 202 202 202 202 303 306 306 306 307 306 307 306 307 302 314 304 404 43 42 42 45 41 48 140 322 297 302 314 328 343 314 369 332 352 940 374 202 208 208 341 369 312 352 940 372 2512 26 426 426 426 426 384 426 402 411</td><td> 2021 2021 2021 2021 2021 2021 2021 2022 </td><td> 2021 2021 2021 2021 2021 2021 2021 2022 </td><td> 2021 2021 2021 2021 2021 2021 2022 </td><td> 2021 2021 2021 2021 2021 2021 2021 2022
2022 2022 </td><td> 2021 2021 2021 2021 2021 2021 2021 2022 </td><td> 2021 2021 2021 2021 2021 2021 2022 </td></th<></td></td> | 2021 2021 2021 2021 2021 205 195 172 148 122 149 127 120 117 116 51 68 83 105 164 49 47 43 43 40 321 322 297 302 314 776 759 715 716 755 \$122.6 \$124.0 \$123.2 \$109.9 \$109.8 426 426 411 426 412 197 297 234 374 280 \$73.2 \$78.4 \$65.1 \$62.3 \$56.9 \$190.3 \$165.3 \$91.0 \$74.6 \$92.7 \$162.7 \$115.9 \$62.6 \$51.2 \$76.5 \$159.9 \$137.5 \$104.8 \$66.0 \$78.8 350.961 353,357 354,810 355,760 357,521 1,000 1,020 1,110 1,150 | 2021 2021 <th< td=""><td>2021 2021 2021 2021 2021 2021 2021 2022 205 195 172 148 122 121 115 149 127 120 117 116 121 118 51 68 83 105 164 119 175 49 47 43 43 40 43 42 321 322 297 302 314 328 343 776 759 715 716 755 731 793 5122.6 \$124.0 \$123.2 \$109.9 \$109.8 \$105.2 \$111.2 426 426 411 426 412 426 426 197 297 234 374 280 208 280 \$73.2 \$78.4 \$65.1 \$62.3 \$56.9 \$59.8 \$63.3 816 795 752 764 798 776 828 <td>2021 2021 2021 2021 2021 2021 2021 2022 2022 205 195 172 148 122 121 115 108 149 127 120 117 116 121 118 113 51 68 83 105 164 119 175 93 49 47 43 43 40 43 42 42 321 322 297 302 314 328 343 314 776 759 715 716 755 731 793 671 \$122.6 \$124.0 \$123.2 \$109.9 \$109.8 \$105.2 \$111.2 \$115.5 426 426 411 426 412 426 426 384 197 297 234 374 280 208 280 244 \$73.2
 \$78.4 \$65.1 \$62.3 \$5.69</td><td>2021 2021 2021 2021 2021 2021 2021 2022 2022 2022 2022 205 195 172 148 122 121 115 108 118 149 127 120 117 116 121 118 113 130 51 68 83 105 164 119 175 93 119 49 47 43 43 40 43 42 42 45 321 322 297 302 314 328 343 314 369 776 759 715 716 755 731 793 671 781 5122.6 \$124.0 \$123.2 \$109.9 \$109.8 \$105.2 \$111.2 \$115.6 426 426 426 426 426 384 426 197 297 234 374 280 208 280 244 2</td><td>2021 2021 2021 2021 2021 2022 2023 2024 2024 2024 2024 2024 2024 2024 2024 2024 2024 2024 2025 2027 2024 2027 2024 2027 2022 2027 302 314 328 343 314 369 322.8 203 323 341 369 322.8 2022 2022 2022 2022 2022 2022 2022 2022 2022 2022<td>2021 2021 2021 2021 2021 2022 2023 2028 2038 3 3 3 1 1 158 158 149 147 148 112 1118 113 130 121 158 141 488 321 668 83 105 164 119 175 93 119 94 74 48 420 424 42 45 411 488 321 322 297 302 314 328 343 314 369 332 352 776 789 715 758 731 793 671 781 718 717 782 742</td></td></td></th<> <td>2021 2021 2021 2021 2021 2021 2022 2023 2023 2024 2024 2024 2024 2024 2024 2024 2024 2024 2024 2024 2024 2024 2024 2024 2024 2024 2024 2024 2034 <th< td=""><td>2021 2021 2021 2021 2021 2021 2022 2023 2024 202 202 202 202 202 303 306 306 306 307 306 307 306 307 302 314 304 404 43 42 42 45 41 48 140 322 297 302 314 328 343 314 369 332 352 940 374 202 208 208 341 369 312 352 940 372 2512 26 426 426 426 426 384 426 402 411</td><td> 2021 2021 2021 2021 2021 2021 2021 2022 </td><td> 2021 2021 2021 2021 2021 2021 2021 2022
2022 2022 2022 2022 2022 2022 2022 </td><td> 2021 2021 2021 2021 2021 2021 2022 </td><td> 2021 2021 2021 2021 2021 2021 2021 2022 </td><td> 2021 2021 2021 2021 2021 2021 2021 2022 </td><td> 2021 2021 2021 2021 2021 2021 2022 </td></th<></td> | 2021 2021 2021 2021 2021 2021 2021 2022 205 195 172 148 122 121 115 149 127 120 117 116 121 118 51 68 83 105 164 119 175 49 47 43 43 40 43 42 321 322 297 302 314 328 343 776 759 715 716 755 731 793 5122.6 \$124.0 \$123.2 \$109.9 \$109.8 \$105.2 \$111.2 426 426 411 426 412 426 426 197 297 234 374 280 208 280 \$73.2 \$78.4 \$65.1 \$62.3 \$56.9 \$59.8 \$63.3 816 795 752 764 798 776 828 <td>2021 2021 2021 2021 2021 2021 2021 2022 2022 205 195 172 148 122 121 115 108 149 127 120 117 116 121 118 113 51 68 83 105 164 119 175 93 49 47 43 43 40 43 42 42 321 322 297 302 314 328 343 314 776 759 715
716 755 731 793 671 \$122.6 \$124.0 \$123.2 \$109.9 \$109.8 \$105.2 \$111.2 \$115.5 426 426 411 426 412 426 426 384 197 297 234 374 280 208 280 244 \$73.2 \$78.4 \$65.1 \$62.3 \$5.69</td> <td>2021 2021 2021 2021 2021 2021 2021 2022 2022 2022 2022 205 195 172 148 122 121 115 108 118 149 127 120 117 116 121 118 113 130 51 68 83 105 164 119 175 93 119 49 47 43 43 40 43 42 42 45 321 322 297 302 314 328 343 314 369 776 759 715 716 755 731 793 671 781 5122.6 \$124.0 \$123.2 \$109.9 \$109.8 \$105.2 \$111.2 \$115.6 426 426 426 426 426 384 426 197 297 234 374 280 208 280 244 2</td> <td>2021 2021 2021 2021 2021 2022 2023 2024 2024 2024 2024 2024 2024 2024 2024 2024 2024 2024 2025 2027 2024 2027 2024 2027 2022 2027 302 314 328 343 314 369 322.8 203 323 341 369 322.8 2022 2022 2022 2022 2022 2022 2022 2022 2022 2022<td>2021 2021 2021 2021 2021 2022 2023 2028 2038 3 3 3 1 1 158 158 149 147 148 112 1118 113 130 121 158 141 488 321 668 83 105 164 119 175 93 119 94 74 48 420 424 42 45 411 488 321 322 297 302 314 328 343 314 369 332 352 776 789 715 758 731 793 671 781 718 717 782 742</td></td> | 2021 2021 2021 2021 2021 2021 2021 2022 2022 205 195 172 148 122 121 115 108 149 127 120 117 116 121 118 113 51 68 83 105 164 119 175 93 49 47 43 43 40 43 42 42 321 322 297 302 314 328 343 314 776 759 715 716 755 731 793 671 \$122.6 \$124.0 \$123.2 \$109.9 \$109.8 \$105.2 \$111.2 \$115.5 426 426 411 426 412 426 426 384 197 297 234 374 280 208 280 244 \$73.2 \$78.4 \$65.1 \$62.3 \$5.69 | 2021 2021 2021 2021 2021 2021 2021 2022 2022 2022 2022 205 195 172 148 122 121 115 108 118 149 127 120 117 116 121 118 113 130 51 68 83 105 164 119 175 93 119 49 47 43 43 40 43 42 42 45 321 322 297 302 314 328 343 314 369 776 759 715 716 755 731 793 671 781 5122.6 \$124.0 \$123.2 \$109.9 \$109.8 \$105.2 \$111.2 \$115.6 426 426 426 426 426 384 426 197 297 234 374 280 208 280 244 2 | 2021 2021 2021 2021 2021 2022 2023 2024 2024 2024 2024 2024 2024 2024 2024 2024 2024 2024 2025 2027 2024 2027 2024 2027 2022 2027 302 314 328 343 314 369 322.8 203 323 341 369 322.8 2022 2022 2022 2022 2022 2022 2022 2022 2022 2022 <td>2021 2021 2021 2021 2021 2022 2023 2028 2038 3 3 3 1 1 158 158 149 147 148 112 1118 113 130 121 158 141 488 321 668 83 105 164 119 175 93 119 94 74 48 420 424 42 45 411 488 321 322 297 302 314 328 343 314 369 332 352 776 789 715 758 731 793 671 781 718 717 782 742</td> | 2021 2021 2021 2021 2021 2022 2023 2028 2038 3 3 3 1 1 158 158 149 147 148 112 1118 113 130 121 158 141 488 321 668 83 105 164 119 175 93 119 94 74 48 420 424 42 45 411 488 321 322 297 302 314 328 343 314 369 332 352 776 789 715 758 731 793 671 781 718 717 782 742 | 2021 2021 2021 2021 2021 2021 2022 2022 2022 2022 2022 2022 2022 2022 2022 2022 2022 2022 2022 2022 2022 2022 2022 2022 2022
 2022 2022 2022 2022 2022 2022 2022 2022 2022 2022 2022 2022 2023 2023 2024 2024 2024 2024 2024 2024 2024 2024 2024 2024 2024 2024 2024 2024 2024 2024 2024 2024 2024 2034 <th< td=""><td>2021 2021 2021 2021 2021 2021 2022 2023 2024 202 202 202 202 202 303 306 306 306 307 306 307 306 307 302 314 304 404 43 42 42 45 41 48 140 322 297 302 314 328 343 314 369 332 352 940 374 202 208 208 341 369 312 352 940 372 2512 26 426 426 426 426 384 426 402 411</td><td> 2021 2021 2021 2021 2021 2021 2021 2022 </td><td> 2021 2021 2021 2021 2021 2021 2021 2022 </td><td> 2021 2021 2021 2021 2021 2021 2022 </td><td> 2021 2021 2021 2021 2021 2021 2021 2022
2022 2022 </td><td> 2021 2021 2021 2021 2021 2021 2021 2022 </td><td> 2021 2021 2021 2021 2021 2021 2022 </td></th<> | 2021 2021 2021 2021 2021 2021 2022 2023 2024 202 202 202 202 202 303 306 306 306 307 306 307 306 307 302 314 304 404 43 42 42 45 41 48 140 322 297 302 314 328 343 314 369 332 352 940 374 202 208 208 341 369 312 352 940 372 2512 26 426 426 426 426 384 426 402 411 | 2021 2021 2021 2021 2021 2021 2021 2022 | 2021 2021 2021 2021 2021 2021 2021 2022 | 2021 2021 2021 2021 2021 2021 2022
2022 2022 | 2021 2021 2021 2021 2021 2021 2021 2022 | 2021 2021 2021 2021 2021 2021 2021 2022 | 2021 2021 2021 2021 2021 2021 2022 |

FY21 operating information

	Jul	Aug	Sep	Oct	Nov	Dec	Jan	Feb	Mar	Apr	May	Jun	Q1	YoY	Q2	YoY	Q3	YoY	Q4	Yo
	2020	2020	2020	2020	2020	2020	2021	2021	2021	2021	2021	2021	FY21	change	FY21	change	FY21	change	FY21	change
New Zealand contracted sales																				
Residential sales volume (GWh)	186	171	146	127	111	107	101	93	108	121	160	174	503	+31	345	+16	302	+2	455	+9
Small medium business sales volume (GWh)	113	107	105	104	96	99	96	93	111	109	126	134	325	+34	299	+44	300	+39	369	+130
Agricultural sales volume (GWh)	47	72	87	157	142	170	154	177	145	116	66	43	205	+22	469	+60	476	-18	226	+46
Large business sales volume (GWh)	55	52	48	46	44	44	44	46	40	37	44	45	155	+26	134	+14	130	+12	126	+7
Corporate and industrial sales volume (GWh)	282	275	272	283	284	287	288	311	334	311	339	319	829	+93	855	+117	933	+127	968	+215
Retail contracted sales volume (GWh)	683	677	657	717	678	707	683	721	738	694	736	715	2,017	+206	2,102	+252	2,141	+163	2,144	+408
Average retail contracted sales price (\$NZ/MWh)	\$120.4	\$119.3	\$118.1	\$106.0	\$103.1	\$104.2	\$104.1	\$108.7	\$107.5	\$114.7	\$123.2	\$118.9	\$119.3	+\$6.3	\$104.5	+\$3.6	\$106.8	-\$0.1	\$119.0	+\$8.0
NZAS sales volume (GWh)	426	426	411	426	412	426	426	384	426	412	426	412	1,262	-110	1,263	-110	1,236	-123	1,250	-77
Financial contract sales volumes (GWh)	188	125	201	126	221	140	144	126	197	167	143	129	514	+40	487	+59	467	-339	439	-380
Average wholesale & financial contracts sales price (\$NZ/MWh)	\$82.0	\$70.4	\$74.2	\$69.4	\$69.9	\$66.8	\$59.6	\$58.0	\$69.8	\$76.8	\$75.2	\$74.1	\$75.7	+\$6.0	\$68.7	+\$3.9	\$62.9	-\$4.4	\$75.4	+\$9.8
Retail customer supply volumes (GWh)	704	717	696	755	717	743	719	757	768	718	782	753	2,117	+229	2,215	+274	2,244	+163	2,253	+432
Cost to supply retail customers (\$NZ/MWh)	\$165.1	\$120.6	\$140.3	\$126.9	\$101.0	\$118.8	\$143.9	\$256.7	\$265.1	\$285.5	\$301.9	\$272.2	\$141.9	+\$16.8	\$115.8	+\$16.6	\$223.4	+\$146.1	\$286.7	+\$178.7
Cost to supply wholesale customers (\$NZ/MWh)	\$143.8	\$109.6	\$122.2	\$95.8	\$76.3	\$109.2	\$132.6	\$244.8	\$260.3	\$277.8	\$274.2	\$242.5	\$125.2	+\$10.5	\$94.0	+\$9.5	\$211.5	+\$158.5	\$264.9	+\$162.2
Cost of financial contracts (\$NZ/MWh)	\$143.7	\$113.1	\$127.8	\$110.8	\$92.3	\$119.1	\$139.1	\$234.0	\$204.8	\$266.4	\$291.8	\$228.2	\$130.0	+\$16.3	\$104.7	+\$10.2	\$192.5	+\$137.7	\$263.5	+\$166.4
Total New Zealand customer connections	326,148	327,125	328,602	329,710	331,240	332,587	333,367	335,580	338,051	340,178	343,015	346,830	328,602	+19,230	332,587	+18,988	338,051	+18,273	346,830	+22,577
New Zealand generation																				
Hydro generation volume (GWh)	975	904	879	1,066	1,054	1,034	874	868	974	867	900	903	2,758	-474	3,153	-22	2,716	-542	2,670	-423
Wind generation volume (GWh)	115	113	158	126	125	128	117	83	87	116	116	111	385	+8	379	-22	287	-52	344	-4
Total generation volume (GWh)	1,089	1,017	1,037	1,192	1,179	1,162	991	951	1,061	983	1,016	1,015	3,144	-466	3,533	-44	3,003	-593	3,014	-427
Average generation price (\$NZ/MWh)	\$144.5	\$110.1	\$123.7	\$107.7	\$86.5	\$109.3	\$134.5	\$242.1	\$253.8	\$272.5	\$283.4	\$247.5	\$126.5	+\$11.5	\$101.2	+\$13.8	\$210.7	+\$153.0	\$267.8	+\$171.5
New Zealand hedging																				
Hedging volume (GWh)	318	266	268	241	314	308	312	345	431	348	372	360	852	+436	863	+389	1,088	+23	1,079	+305
Hedging cost average price (\$NZ/MWh)	\$109.3	\$104.6	\$101.2	\$96.2	\$93.6	\$93.2	\$98.5	\$115.6	\$127.0	\$110.3	\$116.7	\$119.0	\$105.3	+\$41.8	\$94.2	+\$28.9	\$115.2	+\$13.5	\$115.4	+\$35.9
Hedging spot revenue average price (\$NZ/MWh)	\$133.4	\$123.8	\$132.6	\$114.4	\$94.0	\$121.9	\$136.8	\$235.0	\$219.0	\$260.2	\$285.0	\$237.6	\$130.2	+\$10.9	\$109.7	+\$15.6	\$358.8	+\$282.9	\$261.2	+\$161.3
Future contract close outs (\$NZm)	-1.6	-1.9	-2.9	0.6	-2.9	-1.3	-1.5	-4.5	-3.6	-1.6	-2.1	9.7	-6.4	-4.2	-3.7	-1.1	-9.7	-9.1	\$6.0	\$14.6
Meridian Group																				
Employee and Operating Costs (\$NZ m)	16	15	17	16	17	17	14	17	17	18	19	27	48	-17	50	-12	47	-15	64	-€
Stay in Business Capital Expenditure (\$NZ m)	2	3	4	4	3	3	3	2	3	4	3	4	9	-2	9	-3	8	-2	11	-1
Investment Capital Expenditure (\$NZ m)	6	2	2	2	2	3	1	2	34	3	4	3	11	+6	6	+2	37	+32	10	+5
Total Capital Expenditure (\$NZ m)	9	6	6	5	4	6	4	5	37	7	7	7	20	+4	15	-1	46	+31	21	+4

Glossary

Hedging volumes buy-side electricity derivatives excluding the buy-side of virtual asset swaps Average generation price the volume weighted average price received for Meridian's physical generation Average retail contracted sales price volume weighted average electricity price received from retail customers, less distribution costs Average wholesale contracted sales price volume weighted average electricity price received from wholesale customers (including NZAS) and financial contracts Combined catchment inflows combined water inflows into Meridian's Waitaki and Waiau hydro storage lakes Cost of hedges volume weighted average price Meridian pays for derivatives acquired volume weighted average price Meridian pays to supply contracted customer sales and financial contracts Cost to supply contracted sales Contracts for Difference (CFDs) an agreement between parties to pay the difference between the wholesale electricity price and an agreed fixed price for a specified volume of electricity. CFDs do not result in the physical supply of electricity Customer connections (NZ) number of installation control points, excluding vacants GWh gigawatt hour. Enough electricity for 125 average New Zealand households for one year Historic average inflows the historic average combined water inflows into Meridian's Waitaki and Waiau hydro storage lakes over the last 85 years Historic average storage the historic average level of storage in Meridian's Waitaki catchment since 1979 HVDC high voltage direct current link between the North and South Islands of New Zealand **ICP** New Zealand installation control points, excluding vacants the number of installation control points changing retailer supplier in New Zealand, recorded in the month the switch was **ICP** switching initiated megawatt hour. Enough electricity for one average New Zealand household for 46 days MWh National demand Electricity Authority's reconciled grid demand www.emi.ea.govt.nz N7AS New Zealand Aluminium Smelters Limited contract sales volumes to retail customers, including both non half hourly and half hourly metered customers Retail sales volumes Financial contract sales sell-side electricity derivatives excluding the sell-side of virtual asset swaps Virtual Asset Swaps (VAS) CFDs Meridian has with Genesis Energy and Mercury New Zealand. They do not result in the physical supply of electricity